e	Bachelor Thesis		Zum Verfasser	
	Optimierung der Spulengeometrie für die kontaktlose Energieübertragung		Gurpreet Singh 2010-2014 Bachelor Studium an der	
	Verfasser	Gurpreet Singh	Hochschule Ravensburg-Weingarten	
	Betreuer	Prof. DrIng Klaus Werner Kark Pascal Ripp, M. Eng.	03/2013-08/2013 Praktikum bei "ifm ecomatic GmbH, Kressbronn" Bereich Betriebsmittel(Elektrotechnik)	

Abstract: Technology trends are moving toward a completely wireless and mobile world, and our device chargers have followed suit. Wireless charging, also known as inductive charging, is a convenient and fuss-free way to power up your smartphones and vehicles. Wireless power though is about to take a huge leap in scale, as kilowatts can now be transferred oven an air gap of hundreds of millimeters while still maintaining high-energy transfer efficiency.

Туре	S ₂₁ (dB)	Frequency (MHz)	$(S_{21})^2$
Archimedean Spiral	-0.63	32.77	0.865
Logarithmic Spiral	-0.93	47.89	0.808
Inverse-log Spiral	-0.76	20.53	0.839

For this thesis, two coils with number of turns are used in such a way, that each coil is attached to a PCB board and other side of this PCB board has a loop (which is one circle coil) with a gap of 0.5 mm, a discrete port is connected between this gap for input and output purpose. To get an accurate efficiency, role of parameters like coil's turns, width of coil, gap between successive turns and distance between boards is very important. Because efficiency ratio depends upon these parameters and shape of the coils. In whole project three geometrical shapes are formed named as Archimedean, Logarithmic and Inverse-log. All shapes are formed and simulated using CST Microwave Studio.

Following Formulas are used to form different spirals using various r factors. X and Y coordinates are described as:

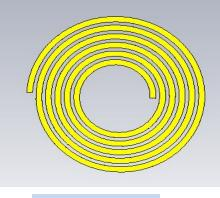
 $X = r * \cos(\varphi)$ and $Y = r * \sin(\varphi)$

Archimedean Spiral :

r is defined as: $r = a\phi$

where , φ' turns the spiral, while ,a' controls the distance between successive turns

Simulation Results: S_{21} Parameter with distance between boards always 100 mm

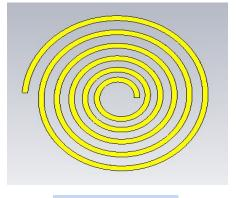


Archimedean Spiral

Logarithmic Spiral:

r is defined as: $r = a \varphi^n$

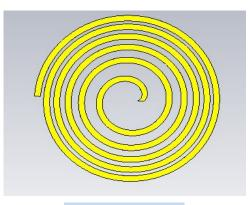
where a' is taken as 1 for normal logarithmic spiral and n' is a progress factor with a value of 1.3.



Logarithmic Spiral

Inverse-log Spiral:

r is defined as: $r = a\varphi^{1/n}$ where value of a' depends upon the gap and width of the coil and n' is 1.6.



Inverse-log Spiral

